# arctic a9.

Capacity of drives	Product height	Number of tiers	Discharge height	Infeed height	Layout	Direction of rotation	Conveyor direction	system.
			5000 mm	800/950 <sup>11</sup> mm	0°	Clockwise	ر	
7.5 + 0	50 to 300 mm	12 t	mm	0 <sup>11</sup> mm	90°	cwise	Up	
7.5 + 0.75 kW	00 mm	12 to 32	800/950 <sup>1)</sup> mm	5000 mm	180°	Counter-	Do	
			0 <sup>1)</sup> mm	mm (	270°	Counter-clockwise	Down	

### belt.

Belt speed	Belt surface per tier	Belt length per tier	Useable width	Belt width	Belt material	
approx. 3 to	14.2	18.	approx.	914	Stainless steel 1.4301	
approx. 3 to 30 m/min.	18.4 m 14.2 m <sup>2</sup>	approx. 840 mm	914 mm	Plastic (PP/POM/PA)		

# air cooling unit

Fin surface	1600 m²	2000 m <sup>2</sup>	2500 m <sup>2</sup>
Material pipes/fins	Copper/Aluminium		Stainless steel/Aluminium
Defrosting medium	Air	Hot gas	Electric
Air temperature		-30 °C	
Fan		3 × 13 kW	

# refrigeration data.

1 320 kW 400 kW R717 Ammonia, R507, R404, other refrigerants upon request -38 °C
----------------------------------------------------------------------------------

## electrical data.

Supply voltage	Connected load	Power requirement	
230/440 V, 3-phase, 50 Hz	67 kW	50 kW	

### ) for 270° layout on

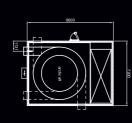
Layout 0° / 90° / 270°



Layout 0° / 180° / 270°



Layout 90° / 180° / 270°



youts also possible as illinor illiage

FREEZING

spiral pasteurizers. spiral proofers.

spiral freezers. spiral coolers.

fluidised bed freezers. multilevel box freezers.

# meeting the highest demands. spiral freezers. spiral coolers.

# flexible

process and building. terms of capacity and integration in the arctic meets all requirements in floor, a foundation or on a frame, eters, and installed on the factory four layouts and three system diamupwards or downwards conveying, As a single or double drum system,

# sophisticated.




switch and electric frame heating. ed stainless steel door with contact is accessed by means of an insulatdrains. The interior of the enclosure stainless steel tray with defined designed as a fully seam-welded stainless steel, while the floor is insulating enclosure are lined with Wall and ceiling panels of the

### versatile



without side plates. small or large pitches, and with or modate a variety of different belts. open or closed belt surface, with Stainless steel or plastic belts, with The conveyor system can accom-


can be retrofitted at a later date. The stainless steel and plastic belts



reliable



minimum of moving parts. high-quality components, and the and overdrive motors, the use of frequency-controlled main drive of reliability is guaranteed by the applications, the highest degree smooth belt guidance via drum and Designed for industrial multi-shift



touchscreen. perature trends, etc.) on a colour (3D images of the system, tem-

# efficient.



can be carried out using hot gas or of 144 h without interruption. tinuously to allow production times Sequential defrosting works coning becomes necessary. the production time before defrostsnow blow-off system can extend electrical heating methods. The the At the end of each shift, defrosting



with a pump unit for increasing the conveyor system. extended cleaning system or even interior in addition to the belt and ing system that cleans the entire further into a fully integrated cleanprogressively upgraded into an pressure generating foam can be The simple belt cleaning system,

adaptable



adapts perfectly to every layout. conveyor for the transfer of form the downstream system – the arctic conveyor for safe delivery at the sensitive products onto the already Whether equipped with a loading infeed or a discharge conveyor for collapsed belt, a horizontal infeed

# customised



designed to meet your needs. or as a twin-belt system - customcontrolled fans, air cooler rinsing numerous options, such as an device, in asymmetrical layouts, insulating enclosure, frequencyless steel exterior or a fully welded insulating enclosure with a stain-The arctic can be realised with

いたとうかい