The New Generation






INTRODUCING THE NEW GENERATION OF THERMOFORMING TECHNOLOGY.



- The *i*-Software designed to navigate the HMI machine interface with ease.
- Swing-arm mounted 12.1 LED back-lit color HMI machine interface.
- IP65 stainless steel enclosure.
- Windows XPe operating system.
- Intelligent Buss terminal system with integrated diagnostics.



- The *i*-Feed servo-controlled, forming and lidding film unwinds with linear actuator for optimal unwind tension control.
- Electro-pneumatic regulated for optimal tensioning control and to minimize contamination.
- Trapeze free linear *i*-Dancer Roller System.
- Sanitary mandrel roller design.



- Stainless steel, slip-shaped *i-Panels*.
- · Aesthetic robust side panel design.
- Easy machine access by tilt out or complete
 i-Panel removal.



INTERCONNECTED

The *i*-Series thermoformer runs on a reliable PLC platform. *i*-Software is design to navigate the HMI machine interface on an industrial PC with ease.

INTEGRATED

Mechanical direct-drive design,
Servo-driven, advance system for
high speed and accuracy. 2kW
Servo motor (9.55 Nm continuous
torque / 28.6 Nm maximum
torque). Communications to the
Servo amp is over the field bus
to make the system immune to
noise (a VFD version
is also available.). The motion
profile is fully programmed
through the HMI (distance,
acceleration, deceleration).

IRRESISTIBLE

The *i*-Series features a smooth, satin hand finish to exceed hygiene requirements with a high RA (root average). The design also features a corner and recess-free design for easy cleaning and steralization.



INTELLIGENT

Comprehensive zone-specific safety design utilizes PLC-controls, less connection points, less wiring, easy to maintain and troubleshoot. Ultra high speed, Gigabit Ethernet Field Buss CC link IE field, 10 times faster communication speed. Real time protocol enables control of remote I / O field devices with essentially no transmission delay.

INNOVATIVE

The *i*-Frame has a unique corner free *i*-Frame construction, modular, flexible, highly customizable concept to accommodate current and future requirements.

All stainless double stage, independent *i*-Lift construction.

Lubrication free composite IGUS bearings. Tunnel guard design for discharge safety. Unique modular, dome shaped with heavy duty lifting doors for dual side access.

INDUSTRY LEADERSHIP FROM A GLOBAL TEAM.



- Easy access to each dedicated i-Cabinet section.
- All i-Cabinets feature a swing out pneumatic panel for easy maintenance.
- Specially designed *i*-Closing mechanism assure tight closing, IP65 wash down rated.
- Reduce your lifecycle costs with readily available, open source parts.



- With Sanitation in mind, unique open sanitary
 i-Frame architecture for the best visibility
 and access into the machine.
- Corner free *i*-Frame design which eliminates standing water for a true wash down machine.



- Independent forming and sealing LLP *i*-Lift Stations. (patent pending)
- Programmable i-Lift Stations LLP (Lift, Lock, Pressure) generates up to 15 tons of closing force via advanced intensifier technology. (patent pending)
- No die shimming needed to process thin or thick thermoforming films.
- Low maintenance, no grease lubrication required via IGUS composite bearings.

INSPIRED ENGINEERING DESIGN AND MANUFACTURING.



- Rollers are open for wash through and to accomplish the best hygienic design.
- The *i*-Series can be positioned up to 200 mm above the floor.



- Most cables are running outside the *i*-Frame for easy access and troubleshooting.
- Cross machine wiring, stainless cable organizer allows easy access and wash through to avoid contamination.



- The i-Series is designed to be transported in sections for ease of shipment and on-site installation.
- The i-Series offers unprecedented post installation expandability to adjust machine specifications and capabilities as production demands change.



INCLUSIVE

Machine documentation specifically configured to each machine, easily accessible online, on CD or in a manual format.

IDEAL

The *i*-Series combines industry-leading technology to achieve superior safety and sanitation levels. The support team is responsive and globally accessible. The low maintenance design makes the machine even more affordable.

INTERNET

The Internet and USB connections utilize VPN, video communication, and remote-program loading to communicate directly with VC999 service engineers.



INCREDIBLE

The new *i*-Series thermoformer from VC999 comes with an industry leading, comprehensive 2-year / 2 million cycle warranty. Designed with maintenance in mind, the machine offers great accessibility.


INTERNATIONAL

Built to exceed the highest global safety, hygiene and sanitation standards. Designed on a multi-lingual platform. Power requirements match any standard electrical system.

INFORMATION

A comprehensive MIS (management information system) monitors production, alarm data acquisition and data storage features via PC or cellular device. The VC999 Industrial LAN Router allows for remote internet access. The router detects the IP address automatically. International training available on-site or at our Switzerland and US manufacturing centers. Easy access to service manuals online, on CD or in print. Real-time assembly QA documentation, maintenance logs and service history available online throughout the life of the i-Series machine.

IDEAS THAT DRIVE MAINTENANCE AND SERVICE SOLUTIONS.



- VFD tension controlled automatic powered trim wind up wheels.
- Operated via interface and information stored for each product.
- Operator-friendly, tilt out wheel design.
- Quick-release side plates for quick trim removal.



- Sanitary chain and rail design utilizes heavy-duty industrial chain with 360 degree cleaning to reduce chain stretch and eliminate potential contamination.
- Chain tensioning system is easily accessible, and located at the end of the machine.



- Maintenance friendly vacuum valves are easily accessible.
- Service areas designed for quick and easy access to reduce maintenance time and costs.

I LOVE IT AND YOU WILL TOO!



- Form and seal i-Safety covers are made out of stainless 300 series, dome shaped design and made for toolless removal.
- The i-Series discharge area includes an innovative tunnel guard and interlocking i-Safety covers.



- All tooling is manufactured with highprecision Five Axis CNC equipment.
- These advanced capabilities allow even the most complex tooling requirements to be made from single block aluminium.



 All i-Cabinet surfaces and virtually all other areas inside and outside the machine are designed with a 3-5 degree slope to aid in runoff and keep the machine cleaner.



INVESTMENT

Designed with lifecycle costs in mind. The *i*-Series is more economical due to an open source parts concept, lower utility costs, fewer moving parts and a lower part consumption rate.

INDUSTRIAL

Seal die and form die tops are machined from solid blocks of aluminum. The heavy-duty 5/8" pitch chain is robust, sturdy, and designed for a tough environment.

INDIVIDUAL

The modular design of the *i*-Series can be customized to fit your specific needs, then easily modified for production changes and future growth.



SPECIFICATIONS

Standard Machine Web Widths

285 mm 320 mm 355 mm 420 mm 459 mm 520 mm 560 mm 620 mm 660 mm 720 mm 760 mm 820 mm

Machine Widths

 i
 285/320
 1155 mm
 i
 355/420
 1255 mm

 i
 459/520
 1355 mm
 i
 560/620
 1455 mm

 i
 660/720
 1555 mm
 i
 760/820
 1655 mm

Custom Machine Web Width Increments of 5 mm from 320 to 720 mm

Standard Machine Lengths

6000 / 7200 / 8400 / 9600 / 10800 mm (length can be extended in increments of 1200 mm to max 19200 mm)

Machine Height 1850 - 2050 mm

Index Length Maximum 1200 mm

Forming Draw Depth

50/100/135/185/225 mm

Standard Unwind

Roll Diameter 500 mm Maximum weight 95 kg

Jumbo Unwind

Roll Diameter 1000 mm

Electrical Connection

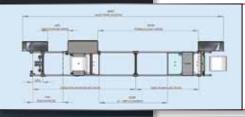
220V/3/60hz 220V/3/50hz 400V/3/60hz 400V/3/50hz 460V/3/60hz

Compressed Air

Minimum 7 bar

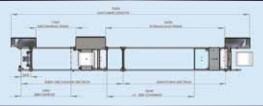
Cooling Water

Usage depends on machine configuration.



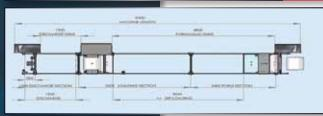
Machine Length 6000 Discharge 900 mm Minimum * Forming/Loading 2040 mm Maximum

 Sealing station can be moved to increase discharge length by 300 mm increments and reduce loading length by 300 mm based on application requirements.



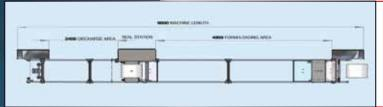
Machine Length 7200 Discharge 1500 mm Minimum * Forming/Loading 2640 mm Maximum

 Sealing station can be moved to increase discharge length by 300 mm increments and reduce loading length by 300 mm based on application requirements.



Machine Length 8400 Discharge 1500 mm Minimum * Forming/Loading 3840 mm Maximum

 Sealing station can be moved to increase discharge length by 300 mm increments and reduce loading length by 300 mm based on application requirements.



Machine Length 9600 Discharge 2400 mm Minimum * Forming/Loading 4800 mm Maximum

 Sealing station can be moved to increase discharge length by 300 mm increments and reduce loading length by 300 mm based on application requirements.



Machine Length 10800 Discharge 2400 mm Minimum * Forming/Loading 4800 mm Maximum

 Sealing station can be moved to increase discharge length by 300 mm increments and reduce loading length by 300 mm based on application requirements.



Kundenzufriedenheit steht im Mittelpunkt

- Umfassende Verpackungslösungen aus einer Hand
- Fundierte Beratung und Betreuung
- Leistungsstarke, zuverlässige Maschinen
- Gründliche Schulung, bei Ihnen oder bei uns
- Weltweite Präsenz durch unsere vertrauenswürdigen Partner

Unser Ziel

- Langfristige Partnerschaften
- Kundenzufriedenheit
- Gegenseitiges Vertrauen
- Gemeinsamer Erfolg!

Committed to Customer Satisfaction

- Your innovative packaging partner
- Industry experts
- Efficient, reliable machine designs & operating systems
- Professional on-or-off site training sessions
- First class global service organization

Our Ambition

- Long-term partnership
- Customer satisfaction
- Trust and respect
- Common success

CH: VC999 Verpackungssysteme AG, Melonenstrasse 2, CH-9100 Herisau, Tel. +41 71 35 35 900, Fax +41 71 35 35 901, info@vc999.ch

DE: VC999 Verpackungssysteme GmbH, Industriestrasse 10, D-78234 Engen, Tel. +49 7733 948 999, Fax +49 7733 948 998, info@vc999.de

AT: VC999 Verpackungssysteme GmbH, Landesstrasse 1, A-5302 Henndorf, Tel. +43 6214 7082, Fax +43 6214 70829, info@vc999.at

UK: VC999 Packaging Systems UK Ltd., 10 North Portway Close, Round Spinney, GB-Northampton NN3 8RQ, Tel. +44 1604 643 999, Fax +44 1604 499 994, info@vc999.co.uk

USA: VC999 Packaging Systems, 419 E. 11th Avenue, Kansas City, MO 64116, Tel. +1 816 472 8 999, Fax +1 816 472 1 999, sales.usa@vc999.com, www.vc999.com

CAN: VC999 Canada Ltd., 153 Sylvestre, Saint-Germain-de-Grantham, QC, JOC 1K0, Tel. +1 819 395 4555, Fax +1 819 395 6444, sales.canada@vc999.com

COL: VC999 Packaging Systems Americas, A.A.101010 Bogotá, Colombia, Tel. +57 310790 9057, Fax +1 816 472 1 999, sales.colombia@vc999.com

MEX: VC999 Packaging Systems Mexico, Fernando Montes de Oca 524, Col. Niños Héroes, Guadalupe, N.L. 67190, Tel./Fax +52 81 8361 5349, sales.mexico@vc999.com

BE: VC999 Packaging Systems Benelux, Balendijk 156 B-3290, Lommel Tel. + 32 2 669 8008 sales.benelux@vc999.be

Website: www.VC999.com

Some chain and rail designs currently not available in: Austria, Switzerland, Germany, Spain, France, United Kingdom, Italy, Netherlands and Turkey Restrictions apply, contact your sales representative for details.